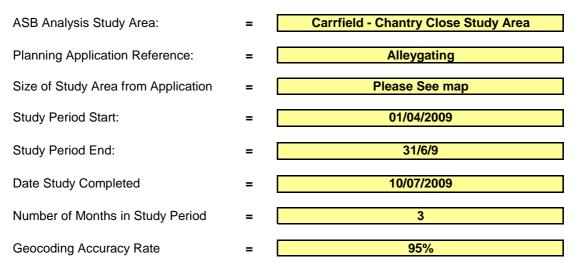
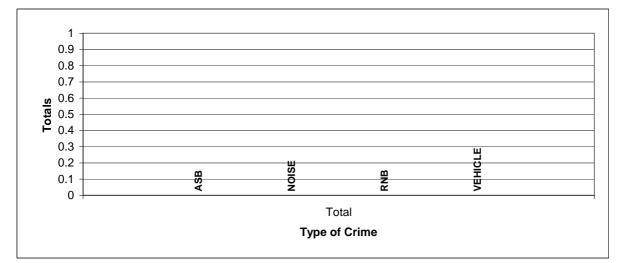
NYP ASB General Incidents Report



ASB Incident Group	Total
ASB	0
NOISE	0
RNB	0
VEHICLE	0
Grand Total	0

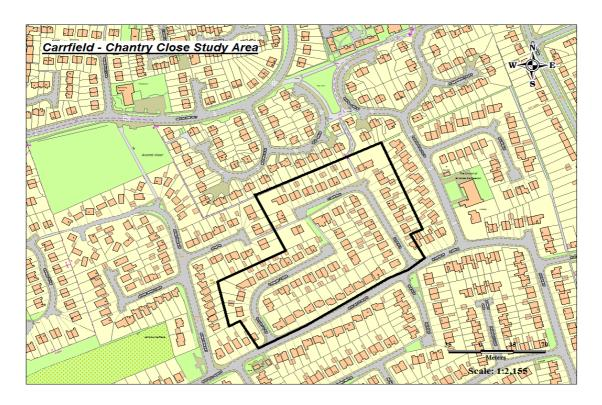
A Table of NYP ASB Incidents in the Study Area (Above) and corresponding Graph (Below)



THIS REPORT DOES NOT CONTAIN ANY NORTH YORKSHIRE POLICE ASB INCIDENTS THAT HAVE BEEN CONVERTED IN TO CRIMES

A Table of ASB by ASB Group and then Incident Heading

NO RECORDS



FURTHER DETAIL OF THE ABOVE DESCRIPTIONS ARE AS FOLLOWS: ABANDONED = ABANDONED CARS, COMMS = COMMUNICATIONS, VEHNUISANCE = VEHICLE NUISANCE, RNB = ROWDY AND NUISNCE BEHAVIOUR, SUBMIS = SUBSTANCE MISUSE

Jan 0 Feb 0	Jul	0		Maria								
	A			Mon	0							
M	Aug	0		Tue	0							
Mar 0	Sep	0		Wed	0							
Apr 0	Oct	0		Thu	0							
May 0	Nov	0		Fri	0							
Jun 0	Dec	0		Sat	0							
				Sun	0							
Grand Total		0		Grand Total	0							
Expected Average Incidents per Month = ##### Expected Average Incidents per Day = 0												

A Table of ASB Incidents by Month of the Year and Hour of the Day in the Study Area

<u> </u>	able				וו ט	ICIU	1011	<u>ι 3</u> κ	уу і	lou		une		ayı	<u> </u>		nuc	4 y 7						
		0	0	0	0	0	0	0	0	0	0	_	<u> </u>	<u> </u>	<u> </u>	<u> </u>	~	-	-	-	~	N	N)	
		Ĭ	<u> </u>	\sim	~		~	\sim	<u> </u>	~	<u> </u>					•		-		~		~		

	00:00	01:00	02:00	03:00	04:00	05:00	06:00	07:00	08:00		10:00	11:00	12:00	13:00	14:00	15:00	16:00	17:00	18:00		0		22:00	23:00	Total
Total	0	0	0	0	0	0	0	0	0	0	0	0	0	0	0	0	0	0	0	0	0	0	0	0	0

